




SUMMER





DZGN WHERE ART MEETS TECHNOLOGY

Happy Holidays!!

With an array of emotions, we enter the golden months of May and June. With summer vacations right around the corner, exhibarated souls of the young and bright minds are bursting forth with unmatched spark. With the holidays comes an opportunity to unwind and relax. However, we ought to maintain a learning continuum even during the much needed break, and to let the creative juices flow, what better than an enriching dose of Holiday Engagement! We have been handed the gift of time, which must be judiciously used via lucrative research and project work. With special care and attention, the Holiday Engagement work for all the subjects has been drafted by the teachermentors in order to make the learning process enlightening, productive by breaking monotony, thereby, keeping it light. A treasure box of educational activities to be done individually to boost self confidence, along with group activities to promote collaborative learning have been designed keeping in mind the 21st century skills. Experiential learning through hands-on activities and reflection is the focal point of the tasks listed, which would relate theoretical knowledge with practical one. It aids in the promotion of other skills like Leadership, Critical thinking, Creativity, Communication, Collaboration, and Information and Media literacy preparing the students for future pursuits, giving them an edge over others.

Principal

ENGLISH

If Life were predictable it would cease to be life, and be without flavor.

Choose to do any **one** of the following:

1. Make a colourful collage on a standard A3 sheet using photographs and information about your grandmother or grandfather. Give a catchy heading about her or him being your favourite person. Write a few lines about the interests and activities that you share. It will be a reminder that we should cherish and value the relationship that we share with our grandparents

OR

Use one A4 sheet to write an imaginary, descriptive or narrative essay on your experience with an old tradition, festival or religious ritual that is still followed thome. Use another A4 sheet to paste related pictures or drawings.

2	Read Chapters 1 to 3 from 'The Adventures of Robin Hood' and attempt the questions given	at
	page no. 20, 34 and 43 in about 30 to 50 words. Use A4 size sheets to write your answers.	

HINDI

Material/Resources Required:- A-4 coloured sheets, online research, decorative items.

Instructions / Guideline:- अंर्तराष्ट्रीय योगा दिवस ध्यान में रखते हुए अपने क्षेत्र में 'योगाकैंप' का आयोजन करें। संतुलित पौष्टिक आहार, व्यायाम, आध्यात्मिक ध्यान की शिक्षा प्रदान करने हुए अपनी सृजनात्मकता का परिचय दें। अपने कैंप को आकर्षक नाम देना न भूलें।

Work Specification:- ' स्वस्थ तन स्वस्थ मन'- सचित्र प्रभावशाली वर्णन कर उचित अंक प्राप्त करें।





Date of Submission:- जुलाई के प्रथम सप्ताह में अपना कार्य अवश्य प्रस्तुत करें।

FRENCH/SPANISH/GERMAN

Material/Resources Required: A-4 coloured sheets, coloured craft papers, online research

Instructions / Guideline: Design a menu card of a German/Spanish/French restaurant. Give a catchy name to your restaurant. Inculcate your creativity with prices in Euros. Keep in mind the health quotient of your guests.

Work Specification:Your menu card should include the specialities of your respective countries and Starters, Main course, Beverages, Desserts




Date of Submission: 11th of July 2022

OR

Material/Resources Required: A-4 coloured sheets, coloured craft papers, online research

Instructions / Guideline: The greatness of a culture can be found in its festivals. European countries are a mark of festivals. So which festival attracts you most in your respective languages. Do a detailed research work on it and inculcate your creativity.



Work Specification:Keep the following points in mind:(date, time, cities, decor, ambience, tourism aspect, history, costume, music,dance)

Date of Submission: By 11th July'2022

SANSKRIT

Material/Resources Required: A-3 /A-4 SHEETS, COLOURED MARKER PENS, DECORATIVE ITEMS, GLUE.

Instructions / Guideline: इस कार्य के लिए आपको आंतरिक मूल्यांकन के अंतर्गत अंक दिए जाएँगे।A-3 या A-4 sheet को अपनी संस्कृत कार्यप्स्तिका में चिपकाएँ।

Work Specification: अलग-अलग A-3 या A-4 sheets पर " भोजन मंत्र " व " गायत्री मंत्र " को स्न्दर लिखाई में लिखें व सजाएं |

Date of Submission: ग्रीष्मावकाश के बाद प्रथम सप्ताह में आप अपना काम दे सकते हैं।

SOCIAL SCIENCES

Material/Resources Required: A-3 /A-4 Sheet, Coloured Markers Pens, Decorative items, glue and internet

Instructions / Guideline: To create eye-catching travel brochures. Keep the color scheme simple. With markers draw a thin border around it. Use colorful pictures, Catchy taglines and Logo.

Work Specification: Mention all the characteristics features that would be attractive to tourists. No need to mention the airfare, hotels, restaurants.

Date of Submission: 11 th July 2022

To gather information: https://en.wikipedia.org > wiki > Sahara

https://en.wikipedia.org > wiki > Ladakh





Imagine that you have a travel agency which provides travel and tourism -related services to the public. Make travel brochures on either the Sahara Desert or on Ladakh to entice travelers to visit the place and once they are there, it helps visitors about what they can see and do at the destination. The brochures should highlight its best features and include the following points.

- 1.Brief summary of the place.
- 2.Location, including map and geographical landmarks.
- 3.Climate and overall weather conditions.
- 4. Historic sites and museums.
- 5. Natural vegetation and Wildlife.
- 6.Major cities/ well known places.
- 7. Language, Festivals and Religion.
- 8.Traditional/ local food.





SCIENCE

Here comes the summer holidays and yes lots of rest and fun. Hey but fun without some interesting work also becomes boring, isn't it. So don't worry here are some interesting activities for you all, which will help you gain knowledge as well as enhance your creative side.

So come let's start:

Material/Resources Required:

Chart paper/ thermocol/ cardboard

Colours, glue, origami papers etc

U tube and DIY videos

Instructions / Guideline:

Dear children, you are requested to choose any one topic.

- (1) Make a model/ paint an animal of your choice and describe its
- (a) Habitat
- (b)Food habits
- (c)Adaptations
- (d)Any peculiar / funny facts

 \bigcirc E

Through a model show soil profile / soil erosion / soil conservation/ Work Specification:

A working model can be made or can be made creatively on a chart paper.

Some links are being shared

(A)Adaptations in animals

https://youtu.be/i-qz-GzEl3o

(this type of model can be used to present the information)

(B) Soil

- (1)https://youtu.be/im4HVXMGI68
- (2)https://youtu.be/LbOK4zSUhv8
- (3) https://youtu.be/OoyDvXVoiGI

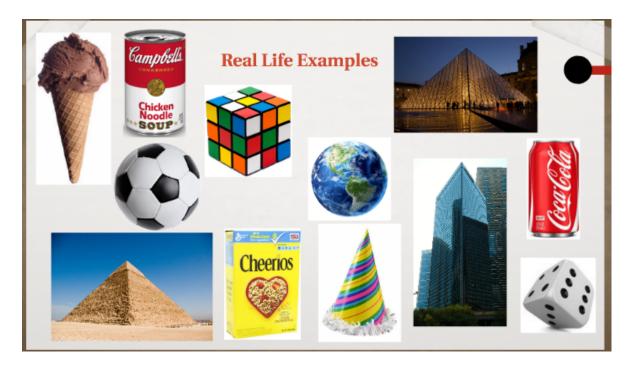
Date of Submission: First week of July.

MATHEMATICS

Material/Resources Required: A-4 coloured sheets, online research

Instructions / Guideline: The Three Dimensional World - Each and everything around us is a solid shape. The laptop, tablet or phone you are reading this on is a solid shape. Similarly the chair, bench or couch you are sitting on is also a solid shape. This summer let us explore the 3-D World.

- a. Select ten solid shapes, find out about their faces, edges and vertices. Explore how they are related to each other.
- b. Build nets for each shape selected.
- c. Survey real life objects and relate them to the selected shapes.



Date of Submission: First week of July.

i